Iot Waste Management And Alerting System With Arduino Uno

K. Kranthi Kumar, Dr.E. Ramraj

Abstract : Dust collection and management is one of the common issues everywhere in the world irrespective of the case of created or making nation. The main problem in the management of waste is that the trash receptacle at open spots gets water-logged ahead of time previously the initiation of the following cleaning process. It thusly prompts different perils, for example, terrible smell and offensiveness to that spot which might be the main driver for spread of different illnesses. Not only in open spots at the same time in public places like schools, hospitals and colleges waste may not be cleared in time that may be the reason to get lot of health problems. To stay away from all such unsafe situation and keep up open neatness also, wellbeing this work is mounted on a perception trash framework. The primary topic of the work is to build up a vivid smart trash ready framework for an appropriate clearness of the trash bin. This paper proposes a smart ready framework for trash leeway by giving a caution sign to the user with GSM sim card enabled sim for moment cleaning of dustbin with legitimate confirmation based on level of trash filling. This procedure is supported by the ultrasonic sensor which is interfaced with Arduino UNO to check the degree of trash filled in the dustbin and displays message on LCD screen with alarm once if trash is filled

Index Terms: Smart, Internet, Things, Sensors, Waste, Arduino.

1. INTRODUCTION

The management of rubbish removal could be a specific issue for all major cities, especially those over-trouble by vehicle, with extending traffic thickness and therefore the measures of refuse. In each town their square measure defined affiliations and companies engaged within the function and ejection of garbage to deny centers. All companies manage waste exchange as incontestable by a timetable or as showed by customer demands. Regardless, there square measure conditions once a rubbish function truck arrives anyway garbage compartments square measure at identical time the vehicle will not arrive to the veritable full junk holder. this can be a result of administrators not accounting for the real holder content. This issue outlines a small amount of a general purpose of creating a robust area in gift day Internet of Things talks a wide-expanding thinking for the amount of reason mechanical social gathering to select and gather knowledge from our condition, and thus knowledge is often shared over the net wherever it's competent be utilized for varied fascinating functions. Some utilization the term automatic web comparably with IoT. This summarizes business vocations of IoT development within the field of get-together. The IoT is not merely delighted to new inventive things (applications), in any case. Some future emptor applications pictured for IoT sound like bell however a region of the additional natural sensible and smart sounding inclination finish for the event fuse obtaining reproachful on your phone or wearable widget once IoT frameworks, understand some manual risk is perceived on the point of, self-leaving vehicles, tweaked referencing of staple items and different domestically placed stores, modified when of activity propensities and customary specific movement with objective observant and normal progress reports [1].

Nowadays urban networks aree concluding more and more digitalized and connected as completely different sensors are comprehensively sent for numerous functions. parenthetically, courses of action in sharp urban networks fuse greenhouse gas sensors for evaluating pollution, vibration sensors for observation platforms, and camera for observation out potential infringement. Those connected contraptions structure an enormous size of net of Things (IoT) system with geographically passed on endpoints, that manufacture a big volume of knowledge streams once your time. Possibly, the created information will empower USA to construct the efficiency of our town the board in numerous regions, let's say, transportation, security, and condition (e.g., garbage the administrators). Regardless, to utilize the info efficiently we tend to should have AN variable IoT organize that empowers specialists to adequately program numerous organizations over a typical and geo-scattered sharp town IoT structure [2]. The benefits of accessibility are fathomed across over organizations, with connected cars and houses, adroit mechanical offices, wearable contraptions, and sharp institution hailing the expansive assignment of the IoT. Scarcely any specific, fiscal, and social checks, like help prices and stresses over information insurance and system security, limit this gift advancement's chance house. Today, power and transmission limit use challenge loT's advancement. The yearning for made information and data sharing overpowers resource use, significantly testing battery life and framework stacking for passed on remote gadgets. Synchronous duplication of high-regard connected devices makes the IoT AN seductive ambush surface and drives security-related resource wants, mentioning high-powered count—on the off likelihood that a section become frightful for key applications.[3] IoT settings are required to be made out of various unending interrelated things. IoT things might be individuals, cloud processing affiliations. So as towards play out a sort of examination in a plan of that significance and multifaceted nature, engineers require zone specific approaches and tooling. Nowadays, the Internet has wound up being accessible wherever to triumph basically snappier than some valuable headway. Web strengthens the spread of information in enthusiastic and harmless course in excess of a couple provoked applications. So also, (it) wires instruments, contraptions, and programming inside typical foundation.

Mr.K.Kranthi Kumar is currently pursuing Ph.D at Department of Computer Science in Alagappa University, Karaikudi Tamilnadu,. Email: kk97976@gmail.com

[•] Dr.E.Ramraj Professor and Head at Department of Computer Science in Alagappa University, Karaikudi Tamilnadu,.

Ordinary devices, for instance, devices, lights, vehicles, and sensors, can pass on over Internet through a stand-out Internet Protocol (IP) address [4]. This paper mainly focusses on developing a waste management system with Arduino Uno.

II.ARDUINO UNO

The Arduino Uno is associate degree ASCII text file microcontroller board with the inbuilt silicon chip. The board has different input/output pins to process any object values and give results. The board has fourteen Digital pins, and six Analog pins, and programmable with the Arduino IDE (Integrated Development Environment) by ways for a kind of USB cable. It supports both internal and external voltage by connecting through USb cable some place within the scope of seven and twenty volts. it's conjointly just liked the Arduino Nano and statue.[5]



Fig.1.1

The Arduino/Genuino Uno has other ways for talking with a computer, another Arduino/Genuino board, or distinctive microcontrollers.[6]

TECHNICAL SPECIFICATIONS OF ARDUINO UNO

Sno	Specifications	
1	Micro Controller	
2	Operating Voltage	5 Volts
3	Input Voltage	7 to 20 Volts
4	Digital I/O Pins:	14 (of which 6 provide PWM output)
5	Analog Input Pins	6
6	DC Current per I/O Pin	20 Ma
7	DC Current for 3.3V Pin	50 mA
8	Flash Memory	32 KB of which 0.5 KB used by bootloader
9	SRAM	2 KB
10	EEPROM	1 KB
11	Clock Speed	16 MHz
12	Length	68.6 mm
13	Width	53.4 mm
14	Weight	25g

IV.ULTRASONIC SENSOR

Sensor releases waves from its head until reaching the thing which is specified at certain distance. These released waves after reaching the object they get reflected to the same position where they have started.



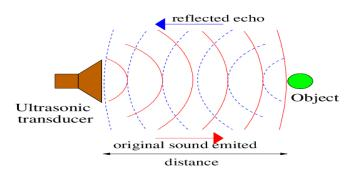


Fig.1.2

Comprehend that a couple of articles likely won't be recognized by ultrasonic sensors. This is in light of the fact that a couple of articles are framed or arranged with the goal that the sound wave avoids off the thing, anyway are redirected by the Ultrasonic sensor towards ahead of it. It is moreover serviceable for the thing to become little to even consider shimmering enough of the wave, again send it to the same position like reflection by the perseverance of the sensor. Various articles can ingest the sound wave unanimously (texture, covering, etc.), Exact differentiations of these are not conceivable by sensor. Some of the major things to be taken while planning and programming an artificial thing or robot with the use of it by an ultrasonic sensor.[7]



Fig.1.3

Ultrasonic Distance Sensor gives amazingly short (2CM) to long-broaden (4M) revelation and going. The sensor gives definite and stable non-contact division estimations from about 2cm to 4 meters with incredibly high accuracy. It might be viably interfaced to any microcontroller.[8]

V. GSM MODEM

GSM could be a versatile correspondence modem; it's speaks to overall structure for versatile correspondence (GSM). The likelihood of GSM was created at Bell Laboratories in 1970. it's for the foremost half used convenient correspondence system on the world.

SNO	BAND SIZE	
1	850MHz	
2	900MHz	
3	1800MHz	
4	1900MHz	

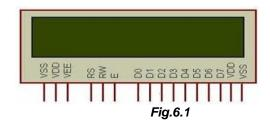
To send messages like voice, text and other Gsm Is used widely, in the above table different bands are displayed, GSM can work in all these handstamp (Time Division Multiplexer Access) structure is followed by GSM.GSM may have a capability to die sixty-four kbps to one hundred twenty Mbps of information rates. GSM electronic equipment will acknowledge any GSM arranged government SIM card and act primarily sort of a wireless with its own one amongst a sort stunning signal.[9]



Fig.1.4

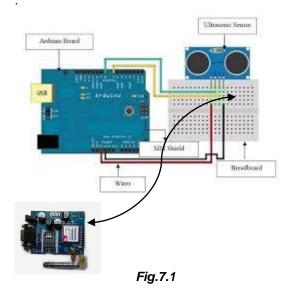
GSM modem can be interfaced with Arduino. It will in general be used to send and receive messages, calls. To interface with web and for performing variety of applications it can be used as GPRS mode. Through this client can see messages in regards to tidy in an LCD show.

VI. LIQUID CRYSTAL DISPLAY



Liquid Crystal Display (LCD) is one of the popular display devices used in major areas, it has 16 rows and two columns for displaying alert messages of dust bin it supports 5 volts power supply. 16 ,15,3,2,1 Power pins are used as supply to the module LED's are also engaged by the pins. The voltage to the Contract Adjust (Pin three or VEE) is usually given from a Potentiometer and can management the excellence of the important grandstand once the POT is adjusted. There are eight information pins for sending 8bits of knowledge i.e., one computer memory unit of knowledge while not a moment's delay. The LCD is utilized in either 8bit mode or 4bit mode. The remaining 3 sticks as an example RS (Pin 4), RW (Pin 5) and E (Pin 6) are referred to as the management Pins and are noteworthy pins. Connecting Pins: Projects composed utilizing Arduino package (IDE) are referred to as outlines. These representations are written within the content manager and are spared with the document growth. The message territory provides criticism whereas frugal and causation out and moreover shows mistakes. The comfort shows content yield by the Arduino package (IDE). The programming language of Arduino can be straightforward to know and for writing pc programs is solely loads of C base programming languages capacities that may be referred to as from your code. Arduino IDE: One of the open source components is Arduino Integrated Development Environment. It has different tools like other user-friendly software's.

VII. PROPOSED DESIGN



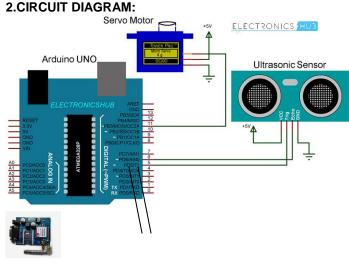
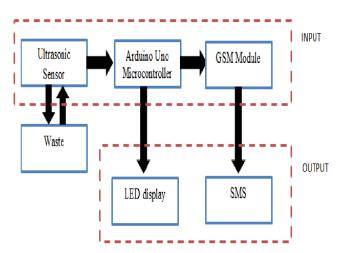


Fig.7.2

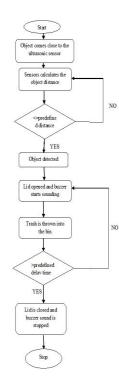
Here the most elements square measure Arduino Uno and supersonic sensing element. The Arduino Uno works on Arduino ide computer code. Arduino uses digital pins solely however not works with analogy pins. In Arduino Uno the aim of analogy pins is same on the digital pins. the most distinction of digital and analog pins is analogy pins works with input solely however digital pins works with inputs and outputs conjointly. Here Arduino connections ae shown below: There square measure fourteen digital pins (0-13). It will use any pins except zero and one pin as a result of zero is receiver pin and one is transmitting pin.0th pin want to receive signals and first pin to transmit signals. during this project 13thpinis used as a result of its intrinsic pin, intrinsic pin is employed to point out vellow indication once their square measure any errors within the program. The remaining pins square measure being employed for any longer connections. The sensing element consists of 4 pins like ground, voltage, eco and triggering pin. Here supersonic sensing element is employed the sensing element is employed to sight object. The supersonic sensors contain 2 lenses. The left lens is employed for transmittal and therefore the right lens is employed for receiving. The connecting wire (male to female) is connected between Arduino board ground and ultra-sonic sensing element ground. The sensors eco pin is joined to Arduino board 13thpin. The triggering pin is joined to Arduino board 12thpin. The voltage pin in supersonic sensing element is connected anyplace within the bread board. The servo motor consists of three wires. they're signal, power and ground that square measure in vellow, red and brown colors severally. Signal wire is joined to bread board with a wire male to male. the ability wire is coupled to Arduino board digital pins. Here we tend to square measure connecting to 4thpin. the bottom wire is associated to Arduino board ground pin by employing a wire of male to male. Again, this wire is connected from bread board to Arduino board 5V digital pin. Buzzer consists of 2 wires. The buzzer wires square measure connected to bread board in vertical manner. The black color wire is named ground and therefore the red color wire is named activity. The electrical device is placed on bread board. The electrical device one finish is placed horizontally to the buzzer ground affiliation. the opposite finish is unbroken vertically anyplace on the bread board. sort of a wire of male to male is connected between horizontal to the electrical device another finishes and to the bottom of the Arduino, further male to male cable is connected between horizontal to the buzzer provide wire and to the any remaining digital pins.

VIII.BLOCK DIAGRAM AND IMPLEMENTATION

The block diagram for the proposed design is shown in below figure. It shows the overall system implementation.



Components of the block diagram are: Ultrasonic sensor Arduino Uno GSM Module LCD display Plastic Bin FLOW DIAGRAM



IX. EXISTING SYSTEM

Dull and less effective, huge costs, makes unhygienic condition and look of the city, horrible stench spreads and may make sickness. individuals the affirmed customers fitting updates of the region of the junk holders and consequently takes out the need of unpredictable manual checks and flooding garbage repositories.

X. PROPOSED SYSTEM

In the wake of setting up the Dustbin and making all the critical affiliations, move the code to Arduino. Right when the structure is strengthened ON, Arduino keeps checking for any article near the Ultrasonic Sensor. In case the Ultrasonic Sensor sees any article like a hand for example, Arduino calculates its division and in case it not so much a certain predefined regard, The Motor of Servo of Arduino Uno will be incited with the help of wide arm, it will list the top open. By then regularly ringer starts sounding. After certain time, the spread is subsequently closed and ringer sound is finished. This strategy finally helps in keeping nature clean. Thus, the waste social event is made dynamically capable, suitable and usable.

RESULTS



XI.CONCLUSION

Refuse watching systems are the necessities of Smart structures. Directly waste gathering is a huge issue looked by the overall population. Using IOT the waste amassing reasoning moves to next level. The waste amassed in the holder direct impacts nature and besides impacts the people's prosperity. To beat this issue, this paper offers a rational response for help the city waste the official's structure. This endeavor is valuable for the nation's "Flawless INDIA". This assignment when executed reduces the human impedance and moreover manufactures the adequacy of waste collection.

XII.FUTURE SCOPE

There is an incredible breadth for the changes of the Garbage checking framework in future. Real time data on the fill level of the dustbin, advancement of the dustbin dependent on the real needs, cost decrease and asset improvement, compelling use of dustbins. In future WIFI, Cloud and voice-based dustbin we will develop.

REFERENCES

- [1] "Method Of The Management Of Garbage Collection In The "Smart Clean City", Alexander Brovko, Olga Dolinina, Vitaly Pechenkin. Method Of The Management Of GarbageCollection In The "Smart Clean City" ProjectMethod Of The Management Of GarbageCollection In The "Smart Clean City" ProjectMethod Method Of The Management Of GarbageCollection In The "Smart Clean City" Project
- [2] "Fogflow: Easy Programming Of lot Services Over Cloud And Edges For Smart Cities Bin Cheng", Gürkan Solmaz,

Flavio Cirillo, Ernö Kovacs, Kazuyuki Terasawa, And Atsushi Kitazawa.

- [3]" The Future Internet Of Things: Secure, Efficient, And Model-Based", Joshua E. Siegel, Member, leee, Sumeet Kumar, And Sanjay E. Sarma, Member, leee.
- [4] "lot Traffic Management And Integration In The Qos Supported Network ", Basim K. J. Al-Shammari, Graduate Student Member, Ieee, Nadia Al-Aboody, Member, Ieee, And Hamed S. Al-Raweshidy, Senior Member, Ieee.
- [5] Available Online: <u>Https://En.Wikipedia.Org/Wiki/Arduino_Uno.</u>

[6] Available Online: <u>Https://Store.Arduino.Cc/Usa/No-Route.</u> [7]Available nline:

- Https://En.Wikipedia.Org/Wiki/Ultrasonic Transducer [8] Available Online:
- Https://Www.Electronicscomp.Com/Ultrasonic.
- [9] Available Online: <u>Https://En.Wikipedia.Org/Wiki/Gsm</u>

